

WHM WALL VENT

Features

- For the mounting in external wall in the roomProvides steady fresh air intake
- o Supplied with a dust G3 filter
- Manual adjustment of effective cross section Easy
- o maintenance
- o Equivalent area 3580 mm²



Modifications

Decor – with external white grilles. **Decor** – with external colour grilles avaible upon request.



Decor 100s



Decor 140x140/100s





Ah-10

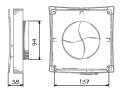




Overall dimensions [mm] and mounting

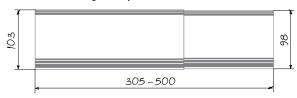
Internal grille

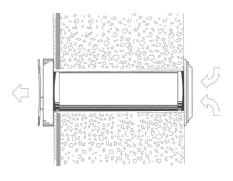




External grille (plastic)

Telescopic duct (sold separately)





Technical data

